Canadian children's and youth's adherence to the 24-h movement guidelines during the COVID-19 pandemic: A decision tree analysis

Michelle D. Guerrero , Leigh M. Vanderloo , Ryan E. Rhodes , Guy Faulkner , Sarah A. Moore , Mark S. Tremblay

 PII:
 S2095-2546(20)30071-5

 DOI:
 https://doi.org/10.1016/j.jshs.2020.06.005

 Reference:
 JSHS 630

To appear in: Journal of Sport and Health Science

Received date:15 May 2020Revised date:20 May 2020Accepted date:25 May 2020

Please cite this article as:



Ryan E. Rhodes,

the 24-h movement guidelines during the COVID-19 pandemic: A decision tree analysis, *Journal of Sport and Health Science* (2020), doi: https://doi.org/10.1016/j.jshs.2020.06.005

Guy Faulkner, Sarah A. Moore, Mark S. Tremblay, Canadian children's and youth's adherence to

Michelle D. Guerrero, Leigh M. Vanderloo,

This is a PDF file of an article that has undergone enhancements after acceptance, such as the addition of a cover page and metadata, and formatting for readability, but it is not yet the definitive version of record. This version will undergo additional copyediting, typesetting and review before it is published in its final form, but we are providing this version to give early visibility of the article. Please note that, during the production process, errors may be discovered which could affect the content, and all legal disclaimers that apply to the journal pertain.

© 2020 Published by Elsevier B.V. on behalf of Shanghai University of Sport. This is an open access article under the CC BY-NC-ND license. (http://creativecommons.org/licenses/by-nc-nd/4.0/)

### **Original article**

## Canadian children's and youth's adherence to the 24-h movement guidelines during the COVID-19 pandemic: A decision tree analysis

Michelle D. Guerrero<sup>a,\*</sup>, Leigh M. Vanderloo<sup>b,c</sup>, Ryan E. Rhodes<sup>d</sup>, Guy Faulkner<sup>e</sup>, Sarah A. Moore<sup>f,g</sup>, Mark S. Tremblay<sup>a,h</sup>

<sup>a</sup> Children's Hospital of Eastern Ontario Research Institute, Ottawa, ON K1H 8L1, Canada <sup>b</sup> ParticipACTION, Toronto, ON M5S 1M2, Canada

<sup>c</sup> Child Health and Evaluative Sciences, Hospital for Sick Children, Toronto, ON M5G 0A4, Canada

<sup>d</sup> behavioral Medicine Laboratory, School of Exercise Science, Physical and Health Education, University of Victoria, Victoria, BC V8W 2Y2, Canada

<sup>e</sup> School of Kinesiology, University of British Columbia, Vancouver, BC V6T 1Z1, Canada

<sup>f</sup>Department of Therapeutic Recreation, Faculty of Child, Family, and Community Studies,

Douglas College, Coquitlam, BC V3B 7X3, Canada

<sup>g</sup> School of Health and Human Performance, Dalhousie University, Halifax, NS B3H 4R2, Canada

<sup>h</sup> Department of Pediatrics, University of Ottawa, Ottawa, ON K1H 8L1, Canada

Running title: 24-h movement behaviors during a pandemic

\*Corresponding author.

Email address: mguerrero@cheo.on.ca (M. D. Guerrero)

Received 15 May 2020; revised 20 May 2020; accepted 25 May 2020

## Highlights

• High parental perceived capability to restrict children's screen time best predicted children's and youth's adherence to all movement recommendations as well as the screen time recommendation.

- Increases in children's and youth's outdoor physical activity/sport since the COVID-19 pandemic best predicted adherence to the physical activity recommendation.
- No to little changes in children's and youth's sleep duration since the COVID-19 pandemic best predicted adherence to the sleep recommendation.

hunder

#### Abstract

*Purpose:* The purpose of this study was to use decision tree modeling to generate profiles of children and youth who were more or less likely to meet the Canadian 24-h movement guidelines during the COVID-19 outbreak.

*Methods:* Data for this study were from a nationally representative sample of 1472 Canadian parents (Mean<sub>age</sub> = 45.12, SD = 7.55) of children (5–11 years old) or youth (12–17 years old). Data were collected in April 2020 via an online survey. Survey items assessed demographic, behavioral, social, micro-environmental, and macro-environmental characteristics. Four decision trees of adherence and non-adherence to all movement recommendations combined and each individual movement recommendation (physical activity, screen time, and sleep) were generated.

Results: Results revealed specific combinations of adherence and non-adherence characteristics.

Characteristics associated with adherence to the recommendation(s) included high parental perceived capability to restrict screen time, being a boy, increases in children's and youth's outdoor physical activity/sport since the COVID-19 outbreak began, having parents younger than 43 years old (for adherence to screen time recommendation), having no to little change in sleep duration since the COVID-19 outbreak began, and having parents older than 35 years old (for adherence to the sleep recommendation). Characteristics associated with non-adherence to the recommendation(s) included low parental perceived capability to restrict screen time, decreases in children's and youth's outdoor physical activity/sport since the COVID-19 outbreak began, primary residences located in all provinces except Quebec, low parental perceived capability to support children's sleep, and increases in sleep duration since the COVID-19 outbreak began.

*Conclusion:* Our results show that specific characteristics interact to contribute to (non)adherence to the movement behavior recommendations. Results highlight the importance of targeting parents' perceived capability for the promotion of children's and youth's movement behaviors during challenging times of the COVID-19 pandemic, paying particular attention to enhancing parental perceived capability to restrict screen time.

**Keywords:** Decision tree analysis; Parental perceived capability; Physical activity; Screen time; Sleep

Journal Prevention

#### 1 1. Introduction

COVID-19 was declared a pandemic by the World Health Organization (WHO) on 2 March 11, 2020.<sup>1</sup> Shortly thereafter, states of emergency or public health emergency were 3 declared worldwide, including in provinces and territories across Canada, resulting in 4 community-wide lockdowns and "stay-at-home" orders.<sup>2</sup> Initial COVID-19-related closures and 5 restrictions undoubtedly disrupted daily routines, arrangements, and rhythms of individual and 6 7 family lives. For children and youth, closures of schools and parks, cancellations of organized 8 sports and recreational activities, and increased accessibility to and time spent on screens may have negatively impacted their physical activity (PA), sedentary, and sleep behaviors. Data from 9 China<sup>3</sup> have confirmed this assumption; children's and youth's PA levels have decreased and 10 screen time has increased since the COVID-19 outbreak. 11

Unambiguous evidence has shown that sufficient levels of PA, limited screen time, and 12 adequate sleep are linked to indicators of physical and mental well-being among children and 13 vouth.<sup>4-6</sup> This accumulation of evidence ultimately led to the release of the Canadian 24-h 14 Movement Guidelines for Children and Youth (5-17 years), which recommend a minimum of 60 15 min of moderate-to-vigorous PA per day, no more than 2 h of recreational screen time per day, 16 and 9–11 h and 8–10 h of uninterrupted sleep per night for those aged 5–13 years and 14–17 17 years, respectively.<sup>7</sup> Children and youth who meet all recommendations have better physical, 18 cognitive, and mental health compared to those who meet none or one movement behavior.<sup>8</sup> 19

As the COVID-19 pandemic continues and chances of a second wave occurring remain, 20 identifying characteristics of (non)adherence to the movement behavior recommendations during 21 22 this pandemic is crucial. Such insights can inform the development of interventions aimed at mitigating the negative impact of COVID-19 on children's and youth's movement behaviors, 23 and, by extension, their overall health and well-being. Accordingly, the purpose of this study was 24 25 to use decision tree modeling to generate profiles of children and youth (for simplicity, hereafter referred to as children) who were more or less likely to meet the 24-h movement 26 27 recommendations during the COVID-19 outbreak. Decision tree modeling is a machine learning technique that has been applied in medicine and public health to identify people at risk of health 28 conditions such as colon cancer,<sup>9</sup> major depressive disorder,<sup>10</sup> and postmenopausal weight gain.<sup>11</sup> 29 30 It is a powerful statistical tool used to recursively split independent variables into groups to

predict an outcome. Unlike more common methods (e.g., logistic regression) that assume
predictors behave independently, decision tree modeling assumes interactions among predictors.

Drawing broadly from ecological system theory,<sup>12</sup> profiles in the current study were 33 generated based on 5 broad categories of variables: (1) demographic (child age and gender, 34 35 parental age and level of education), (2) behavioral (changes in children's play and movement behaviors and changes in family play and movement behaviors), (3) social (family distress, 36 37 ownership of dog, parental support, and parental perceived capability), (4) micro-environmental (household dwelling and number of children in house), and (5) macro-environmental (region of 38 39 primary residence). The variables employed in our study have been commonly identified as correlates of children's movement behaviors in previous works;<sup>13–16</sup> thus, specific relationships 40 were expected to emerge. However, no a priori hypothesis were forwarded because decision tree 41 42 modeling is a data-driven analysis and requires no formal theoretical structure.

#### 43 2. Methods

#### 44 2.1. Study design and participants

Data for this study were from a survey conducted in April 2020 by ParticipACTION 45 (www.participaction.com), a national non-profit organization that promotes PA among 46 47 Canadians. The purpose of the survey was to inform the upcoming release of its biennial Report Card on Physical Activity for Children and Youth by assessing changes in children's movement 48 49 behaviors during the COVID-19 pandemic. A sample of 1503 parents who were representative of the Canadian population based on socio-demographic characteristics was invited to complete a 50 15-min online survey (in English or French) approximately 1 month after the WHO declared 51 COVID-19 a global pandemic. Recruitment was conducted by a third-party market research 52 53 company, Maru/Matchbox, that has a consumer online database of >120,000 Canadian panellists. 54 Panel participants were recruited online via email invitation and website sign-up. Data were 55 collected over 4 days. Participants who completed the survey received a small cash incentive 56 (\$0.50-\$3.00) and were entered into prize contests. Parents with more than one child were instructed to answer the survey based on the child whose given name came first alphabetically. 57 Participants were screened out from the study if someone in their household was diagnosed with 58 59 COVID-19 or if their household was under a self-isolation or quarantine order. Thirty-one

60 participants were excluded for various reasons (i.e., implausible data, incomplete data, diagnosed

- 61 with COVID-19, or in self-isolation). Panel participants provided written consent when they
- 62 chose to participate in survey-based studies and when they agreed to complete the survey in the
- 63 current study. Ethics approval for this secondary data analysis was obtained from the University
- 64 of British Columbia Research Ethics Board (#H20-01371).

Data included in this study were from 1472 parents (Mean<sub>age</sub> = 45.1 years, SD = 7.5) of 65 children aged 5–17 years living in Canada. Most respondents were female (54.0%), of European 66 ancestry (79.2%), married/common-law (84.1%), employed full-time (70.1%), and had a 67 68 college/university degree (72.4%). Household income ranged from  $\leq$ \$49,999 (14.8%) to 50,000-999,999 (33.9%) to  $\geq$  100,000 (39.8%). Annual household income was not reported 69 for approximately 11% of the sample. The sample was stratified by gender and age of the child, 70 resulting in a relatively equal balance of boys (52.6%) and girls (46.9%), and of those aged 5-1171 years (47.1%) and 12–17 years (52.9%). Two parents reported that their child identified as non-72 binary and 5 parents declined to respond. These children were categorized as "other" (0.5%). 73 The primary residence of most of the children was a house (72.2%), with fewer living in an 74 apartment/townhouse (26.6%). A small proportion of parents (1.2%) reported their primary 75 76 residence as "other".

77 2.2. Measures

78 2.2.1. Exposures

79 We included 33 explanatory variables. These included demographic variables (n = 6; child age and gender, parental education and age, marital status, household income) and behavioral 80 variables (n = 14), namely, changes in child movement and play behaviors and changes in family 81 82 movement behaviors. Changes in child movement and play behaviors included biking/walking in neighbourhood, outdoor PA/sport, indoor PA/sport, household chores, outdoor play, indoor play, 83 84 recreational screen time, social media, non-screen-based sedentary activities, sleep duration, 85 sleep quality, and overall movement behaviors. Changes in family movement behaviors included family time spent in PA and sedentary behaviors. Social variables (n = 10) included dog 86 87 ownership, family distress, changes in parental support since COVID-19 (encouragement of PA/sport, co-participation, encouragement of chores, encouragement of restricted screen time, 88

and encouragement of sleep), and parental perceived capability to support their children's PA

90 and sleep and limit their children's screen time over the next 2 weeks. Micro-environmental

91 variables (n = 2; type of household dwelling and number of children in household) and macro-

92 environmental variables (n = 1; region of primary residence) were also assessed. Supplementary

- File 1 outlines the response scale for each variable as well as variable type (e.g., nominal and
- 94 ordinal) and number of levels.

#### 95 2.2.2. *Outcomes*

Each movement behavior was assessed using a 1-item measure taken from the Canadian Health 96 Measures Survey. Participants were asked to rate their children's current (i.e., during COVID-19 97 outbreak) PA, screen time, and sleep behavior using the following respective items: (a) "In the 98 99 last week, on how many days did your child engage in moderate-to-vigorous PA for a total of at least 60 min per day?", (b) "On average, how many total hours and minutes per day did your 100 child watch TV, use the computer, use social media and inactive video games, during their free 101 time over the last week?", and (c) "In the last week, how many hours did your child usually 102 spend sleeping in a 24-h period (including naps but excluding time spent resting)?" Children 103 104 were coded as 1 if they did not meet the behavior recommendation and as 0 if they did meet the recommendation. 105

## 106 *2.3. Statistical analyses*

Decision tree models were generated using the Exhaustive CHAID (Exhaustive Chi-107 Square Automatic Interaction Detector) algorithm.<sup>17</sup> Exhaustive CHAID, a form of binary 108 recursive partitioning, allows researchers to identify mutually exclusive subgroups of a diverse 109 population using various characteristics. This algorithm uses the  $\chi^2$  test of independence to 110 identify relationships between independent (explanatory) variables and then selects the 111 explanatory variables that best explain the dependent (response) variable based on "IF-THEN" 112 logic.<sup>18</sup> Exhaustive CHAID is a non-parametric method and therefore is robust against issues 113 pertaining to multicollinearity, outliers, distribution, structure, and missing data.<sup>18</sup> It is an 114 115 exploratory technique that is designed to handle a mixture of data types (continuous and categorical data).<sup>18,19</sup> Exhaustive CHAID is especially appropriate when examining large 116 quantities of data because it is able to examine higher-order interactions among predictors before 117

selecting which variables should be included in the model.<sup>18,20,21</sup> The Exhaustive CHAID model 118 estimation begins with the entire sample (called "parent node") and then subsequently splits the 119 120 parent nodes into meaningful homogeneous subgroups ("child nodes"). Splitting continues until pre-determined stopping criteria are met. The following statistical model specifications and 121 stopping criteria were applied in the current study: (1) the significant level for splitting nodes 122 was set at p < 0.05; (2) the Bonferroni method was used to obtain the significant values of 123 adjustment; (3) the minimum change in expected cell frequencies was 0.001; (4) Pearson's  $\chi^2$ 124 was used; (5) model depth was set at 3; (6) the minimum number of cases in parent nodes was 125 126 set at 147 (10% of sample) and in child nodes was set at 74 (5% of sample); (7) cross-validation (10-folds) was used to assess the tree structure; and (8) the misclassification risk was calculated 127 as a measure of model reliability. Data were analyzed using SPSS (Version 25.0; IBM, Armonk, 128 129 NY, United States). A total of 4 models were generated, one for all movement behavior recommendations combined and one for each individual movement behavior recommendation. 130 Adherence and non-adherence profiles were identified for each model, whereby children in the 131 adherence group were those who were most likely to meet the recommendation(s) and children 132 in the non-adherence group were those who were least likely to meet the recommendation(s). 133 134 Missing values (<1%) were handled using the Exhaustive CHAID method.

### 135 **3. Results**

## 136 *3.1. All movement behaviors*

Fig. 1 shows the final 2-level model comprising eight nodes, five of which were terminal 137 subgroups (i.e., nodes that do not split any further). Three predictor variables reached 138 significance and were selected because they best differentiated children who met all 3 movement 139 behaviors (2.1%) from those who did not (97.9%). The first level of the tree was split into three 140 initial branches according to parental perceived capability to restrict children's screen time, 141 meaning that this variable was the best predictor of adherence and non-adherence to all 142 143 movement behavior recommendations. The adherence group included children whose parents reported very high perceived capability (responded strongly agree) to restrict children's screen 144 time (Node 3) and children who were boys or who identified as "other" (i.e., parents who 145 reported their child's gender identity as non-binary or who declined to respond) (Node 6; 11.0% 146

147 meeting). The probability decreased when children were girls (Node 7, 1.9% meeting). The nonadherence group included children whose parents did not report high or very high perceived 148 149 capability (responded neutral, disagree, strongly disagree) to restrict screen time (Node 1, 0.6% meeting). Decision rules for the prediction of non-adherence to all recommendations are 150 presented in Table 1, which also shows detailed "IF-THEN" rules. These "IF-THEN" rules 151 mirror the results of the decision tree model but are displayed in plain text and show the 152 probability of non-adherence. For example, in Table 1, the row for the adherence group (Node 6) 153 154 reads: IF parental perceived capability to restrict screen time was strongly agree AND child was 155 a boy THEN 89.0%. A lay interpretation of this "IF-THEN" rule is as follow: IF parents felt strongly about their capability to restrict their children's screen time AND their child was a boy, 156 157 THEN the probability of their child not meeting all 3 recommendations was 89.0%. The classification tree model explained 97.9% of total variance after cross-validation analysis. 158

159 *3.2. PA* 

Fig. 2 shows the final 3-level decision tree model including a total of 12 nodes, 7 of which were 160 terminal subgroups. Five variables were selected that best differentiated children who met the PA 161 recommendation (18.2%) from those who did not (81.8%). The first level of the tree was split 162 into 3 initial branches according to changes in children's outdoor PA/sport since COVID-19, 163 meaning that this variable was the best predictor of adherence and non-adherence to the PA 164 recommendation. The adherence group included children whose parents reported an increase 165 (responded a little more or a lot more) in their children's outdoor PA/sport since COVID-19 166 (Node 3) and who were boys (Node 8, 45.0% meeting). The probability decreased when children 167 were girls or when children identified as "other" (i.e., parents who reported their child's gender 168 identity as non-binary or who declined to respond) (Node 9, 26.3% meeting). The non-adherence 169 170 group included children whose parents reported a large decrease (responded *a lot less*) in their children's outdoor PA/sport since COVID-19 (Node 1) and whose parents did not report very 171 high perceived capability (responded strongly disagree, disagree, neutral, or agree) to support 172 their children's sleep (Node 4, 8.0% meeting). In contrast, the probability of meeting the 173 174 recommendation increased when parents reported very high perceived capability (responded 175 strongly agree) to support their children's sleep (Node 5, 18.1% meeting). Decision rules for the

176 prediction of adherence to the PA recommendation are presented in Supplementary File 2. The

177 classification tree model explained 81.8% of total variance after cross-validation analysis.

178 *3.3. Screen time* 

As illustrated in Fig. 3, the final model had 2 levels, 11 nodes, and 7 terminal subgroups. Four 179 180 variables were selected that best differentiated children who met the screen time recommendation (11.3%) from those who did not (88.7%). The first level of the tree was split 181 into 4 initial branches according to parental perceived capability to restrict children's screen 182 time, indicating that this variable was the best predictor of (non)adherence to the screen time 183 recommendation. The adherence group included children whose parents reported very high 184 perceived capability (responded strongly agree) to restrict screen time (Node 4) and whose 185 parents were  $\leq 43$  years old (Node 9; 39.0% meeting). The probability of meeting the 186 recommendation decreased when parents were >43 years old (Node 10, 16.5%). The non-187 188 adherence group included children whose parents reported very low or low perceived capability (responded strongly disagree or disagree) to restrict screen time (Node 1) and whose primary 189 family residence was located in British Columbia; the Prairies; Ontario; or the Atlantic Provinces 190 (Node 5, 1.4% meeting). The probability of meeting the recommendation slightly increased 191 when the children's primary family residence was located in Quebec (Node 6, 8.8% meeting). 192 193 Decision rules for the prediction of adherence to the screen time recommendation are presented in Supplementary File 2. The classification tree model explained 88.7% of total variance after 194 cross-validation analysis. 195

196 *3.4. Sleep* 

As shown in Fig. 4, the final model had 3 levels, 9 nodes, and 6 terminal nodes (subgroups). 197 198 Three variables were selected that best differentiated children who met the sleep duration recommendation (79.7%) from those who did not (20.3%). The first level of the tree was spilt 199 into 3 initial branches according to changes in children's sleep duration since COVID-19, 200 indicating that this variable was the best predictor of (non)adherence to the sleep duration 201 202 recommendation. The adherence group included children whose parents reported no change or a 203 slight change (responded about the same or a little more) in their children's sleep duration since 204 COVID-19 (Node 2), whose parents were >35 years old (Node 5), and whose parents reported

205 an improvement (reported a little better or a lot better) in their children's overall movement behaviors since COVID-19 (Node 8, 92.8% meeting). The probability decreased when parents 206 207 reported that their children's overall movement behaviors worsened (responded a little less or a lot less; Node 6, 89.2% meeting) or remained the same (responded about the same; Node 7, 208 80.0%) since COVID-19. The non-adherence group included children whose parents reported a 209 large increase (responded a lot more) in their children's sleep duration since COVID-19 (Node 3, 210 211 59.9% meeting). Decision rules for the prediction of adherence to the sleep recommendations are 212 presented in Supplementary File 2. The classification tree model explained 79.7% of total

213 variance after cross-validation analysis.

#### 214 **4.** Discussion

The current study aimed to generate models that describe profiles of school-aged children 215 (5–17 years old) who were more or less likely to meet the 24-h movement behaviors during the 216 COVID-19 outbreak. The models, derived from a decision tree method, showed profiles based 217 218 on a wide range of characteristics, including demographic, behavioral, social, microenvironmental, and macro-environmental. Four decision tree models were generated to identify 219 220 how demographic, behavioral, social, micro-environmental, and macro-environmental characteristics contribute to adherence and non-adherence to all three recommendations 221 combined and to each individual recommendation (PA, screen time, and sleep).<sup>7</sup> A total of 10 222 unique characteristics best predicted non(adherence) to the movement behavior 223 224 recommendations.

Parental perceived capability to restrict children's screen time was the strongest 225 226 contributor to meeting all recommendations combined as well as to meeting the screen time 227 recommendation. Parental perceived capability is defined as "perceptions of physical and mental ability, capacity or competence to perform a specific circumscribed behavior independent of 228 motivation to perform the behavior."<sup>22,23</sup> It differs from self-efficacy in that it assesses one's 229 capability and not their motivation to perform the behavior.<sup>22</sup> In both models, higher parental 230 231 perceived capability was associated with higher adherence to the movement behavior recommendation(s). The adherence proportion of meeting all recommendations was highest 232 among children whose parents reported high perceived capability to restrict screen time and 233 234 children who were boys (11.0% meeting) and lowest among children whose parents did not

235 report high or very high perceived capability to restrict screen time (0.6%). Parents who believed they were capable of restricting their children's screen time were likely enforcing screen time 236 237 rules, which consequently limited children's time spent on screens and safeguarded time spent in other activities (e.g., PA and sleeping). The finding that parental perceived capability was the 238 strongest contributor of meeting the screen time recommendation aligns with previous research 239 showing an inverse relationship between parental self-efficacy and children's screen time.<sup>24–26</sup> 240 The adherence prevalence of meeting the screen time recommendation was highest among 241 242 children whose parents reported very high perceived capability to restrict children's screen time and whose parents were  $\leq 43$  years old (39% meeting). While the relationship between parental 243 age and children's screen time is mixed,<sup>27,28</sup> results of the current study suggest that the 244 interactive relationships between parental perceived capability to limit screen time and parental 245 246 age were important to children's screen time adherence during the COVID-19 outbreak.

Results of our study showed interactive relationships between changes in children's 247 outdoor PA/sport since the COVID-19 outbreak and children's gender in predicting adherence to 248 the PA recommendation. Boys were more likely to meet the PA recommendation (45.0% 249 meeting) than were girls or 'other' (26.3%), even though parents of both groups reported an 250 increase in their children's outdoor PA/sport since COVID-19. These results align with previous 251 research that has shown that children are more active outside than inside<sup>29,30</sup> and the consistent 252 and well-documented discrepancy in PA levels between boys and girls, <sup>31,32</sup> suggesting that these 253 254 trends persists even during a viral pandemic. The adherence prevalence to the PA recommendation was lowest among children whose parents reported a decrease in their outdoor 255 PA/sport and whose parents reported low perceived capability to support their children's sleep 256 (8% meeting). Although outdoor closures have varied substantially across Canada, these 257 258 restrictions coupled with the fear of going outdoors likely contributed to the low adherence of 259 meeting the PA recommendation (18%). Nevertheless, the relationship between outdoor 260 PA/sport and meeting the PA recommendation supports the importance of ensuring that children get outdoors during the pandemic, while simultaneously following COVID-19 public health 261 262 measures.

That the majority of children in the sample (79.9% meeting) met the sleeprecommendation is encouraging. The adherence prevalence for meeting this recommendation

265 was highest among children whose parents reported no change or a slight increase in their children's sleep duration since COVID-19, whose parents were >35 years old, and whose 266 267 parents reported an improvement in their children's overall movement behaviors since COVID-19 (92.8% meeting). In contrast, the adherence prevalence for meeting the sleep recommendation 268 269 was lowest among children whose parents reported a significant increase in their children's sleep duration since the pandemic (59.9% meeting). The relatively small change in sleep duration 270 among children meeting this recommendation during the pandemic suggests that these children 271 272 likely had healthy sleeping habits prior to the pandemic. It is possible that children in the nonadherence group who increased their sleep duration during COVID-19 yet still did not meet the 273 recommendation had poor sleeping habits prior to COVID-19. Establishing healthy behaviors is 274 275 crucial in order to minimize disruptions during unexpected events and barriers.

276 This study suggests that parental perceived capability to support children's healthy movement behaviors, and particularly their perceived capability to restrict screen time, is an 277 important characteristic to determine (non)adherence to the 24-h movement behavior guidelines 278 during the COVID-19 pandemic. Challenges associated with this pandemic can be overwhelming 279 for parents. Many are faced with balancing work demands, maintaining regular household 280 281 responsibilities (e.g., cleaning, cooking, and grocery shopping), and helping their children transition to online learning, all while ensuring everyone is physically and mentally healthy. 282 Some parents are faced with additional hardships, such as unemployment, financial worry, 283 and/or death/sickness of a loved one. Therefore, it is critical that parents feel confident in their 284 ability to facilitate their children's movement behaviors during these unprecedented times. One 285 way to accomplish this is by using sources of self-efficacy to facilitate parents' perceived 286 capability.<sup>33</sup> Enhancing parents' perceived capability to restrict screen time, for example, might 287 include encouraging parents to join online groups or use online resources (e.g., Common Sense 288 289 Media) aimed at helping families navigate the digital world with their kids. These groups and 290 resources can foster a social network for likeminded parents, serving as a platform to share helpful advice, tips, and effective monitoring/limiting techniques (vicarious experience), as well 291 292 as to offer encouragement and support for one another (social persuasion). It may also be important to target parents' motivation to deal with children's resistance to screen time 293 restrictions, because capability is often confused for motivation in health behavior.<sup>22</sup> Research 294 has shown that parents of children (6-13 years old) may be hesitant to impose rules restricting 295

children's screen time because it could potentially lead to more conflict between the dyad as well
as between siblings.<sup>34,35</sup> Thus, parents not only need to feel capable in their ability to restrict
screen time but also feel assured of the importance of restricting screen time despite the potential
subsequent pushback.

There are several strengths of this study. First, data for this study included a nationally 300 representative cohort of parents whose children were 5–17 years old. Second, findings from our 301 302 study advance the field by demonstrating the relevance of using Exhaustive CHAID as an analytic method for building classification models aimed at identifying important factors that 303 304 influence children's movement behaviors during the COVID-19 pandemic. The decision tree modeling approach produced clear, interpretable results despite the use of different types of 305 variables (e.g., continuous and categorical data). Third, this study is the first to document how 306 public health measures (e.g., social distancing, "stay-at-home" orders, and closures of schools), 307 while necessary, have disrupted nearly all aspects of our ordinary life, including children's 308 movement behaviors. Fourth, we used a contemporary measure of perceived capability.<sup>22</sup> Unlike 309 most self-efficacy measures, which are often flawed because they measure perceived capability 310 and motivation, our perceived capability measure included a vignette (i.e., stem) that preceded 311 each item. This vignette has been shown to clarify the meaning of the self-efficacy item and 312 holds motivation constant, thereby improving the validity of the measure. 313

One limitation of our study is that data were parent-reported and therefore social 314 desirability and/or recall bias may have influenced our findings. Most parents are unlikely 315 spending entire days with their children due to work and regular household responsibilities, and 316 they may have therefore mistakenly overestimated or underestimated their children's play and 317 movement behaviors. Another limitation of our study is its cross-sectional design, which 318 319 prevents any causal relationships to be inferred. Finally, the data-driven approach ignores any potential causal hierarchies within the selected predictor variables, which can lead to chance 320 321 pairings. Socio-ecological theory suggests that variables at any level of abstraction may interact, thus supporting the decision-tree approach taken in this paper. However, an a priori structured 322 model may yield different findings. 323

#### 324 **5.** Conclusion

325 In this cross-sectional survey study, we identified profiles of children who are most and least likely to meet the Canadian 24-h movement recommendations. Of the selected 33 326 327 characteristics, 10 emerged as the most relevant to the (non)adherence of movement behaviors, including the child's age, child's gender, parental age, region, changes in outdoor PA/sport, 328 changes in sleep duration, changes in overall movement behaviors, and parental perceived 329 capability to support their children's individual movement behaviors (PA, screen time, and 330 sleep). Parental perceived capability emerged as an important indicator in three of the 4 models 331 and was shown to be strongly associated with meeting all movement behavior recommendations 332 333 and meeting the screen time recommendation. Findings from this study suggest that, to meet the 24-h movement behavior guidelines, PA promotion strategies and interventions during the 334 335 challenging times of the COVID-19 pandemic should consider targeting parents' perceived capability to restrict their children's screen time. 336

337

#### 338 Authors' contributions

MDG conceptualized the study, conducted all analyses, and prepared the first draft of the paper.
LMV, RER, GF, SAM, and MST critically reviewed the manuscript. All authors have read and
approved the final version of the manuscript, and agree with the order of presentation of the
authors.

343

## 344 Competing interests

345 The authors declare that they have no competing interests.

346

#### References

- Organization WH. Coronavirus disease (COVID-19) pandemic: WHO characterizes COVID-19 as a pandemic. Available at: https://www.who.int/emergencies/diseases/novelcoronavirus-2019/events-as-they-happen. [accessed 15.03.2020].
- Dawson T. As the COVID-19 pandemic hit, provinces declared states of emergency. Now many are up for renewal. Available at: https://nationalpost.com/news/provincial-states-ofemergencies-were-issued-a-month-ago-most-are-coming-up-for-renewal. [accessed 15.03.2020].
- Xiang M, Zhang Z, Kuwahara K. Impact of COVID-19 pandemic on children and adolescents' lifestyle behavior larger than expected. *Prog Cardiovasc Dis* 2020. doi:10.1016%2Fj.pcad.2020.04.013. [epub ahead of print].
- Janssen I, Leblanc AG. Systematic review of the health benefits of physical activity and fitness in school-aged children and youth. *Int J Behav Nutr Phys Act* 2010;7:40.doi: 10.1186/1479-5868-7-40.
- Tremblay MS, LeBlanc AG, Kho ME, Saunders TJ, Larouche R, Colley RC, et al. Systematic review of sedentary behavior and health indicators in school-aged children and youth. *Int J Behav Nutr Phys Act* 2011;8:98.doi: 10.1186/1479-5868-8-98.
- Chaput JP, Gray C, Poitras V, Carson V, Gruber R, Olds T, et al. Systematic review of the relationships between sleep duration and health indicators in school-aged children and youth. *Appl Physiol Nutr Metab* 2016;41(Suppl. 3):S266-82.
- Tremblay MS, Carson V, Chaput JP, Gorber SC, Dinh T, Duggan M, et al. Canadian 24hour movement guidelines for children and youth: an integration of physical activity, sedentary behavior, and sleep. *Appl Physiol Nutr Metab* 2016;41(Suppl. 3):S311-27.
- 8. Carson V, Chaput JP, Janssen I, Tremblay MS. Health associations with meeting new 24hour movement guidelines for Canadian children and youth. *Prev Med* 2017;**95**:7-13.
- 9. Camp NJ, Slattery ML. Classification tree analysis: a statistical tool to investigate risk factor interactions with an example for colon cancer. *Cancer Causes Control*

2002;**13**:813-23.

- Batterham PJ, Christensen H, Mackinnon AJ. Modifiable risk factors predicting major depressive disorder at four year follow-up: a decision tree approach. *BMC Psychiatry* 2009;9:75.doi: 10.1186/1471-244X-9-75.
- Jung SY, Vitolins MZ, Fenton J, Frazier-Wood AC, Hursting SD, Chang S. Risk profiles for weight gain among postmenopausal women: a classification and regression tree analysis approach. *PLoS One* 2015;10:e0121430.doi: 10.1371/journal.pone.0121430.
- 12. Bronfenbrenner U. *The ecology of human development*. Cambridge, MA: Harvard University Press; 1979.
- Boxberger K, Reimers AK. Parental correlates of outdoor play in boys and girls aged 0 to
  12: a systematic review. *Int J Environ Res Public Health* 2019;16:190.doi:
  10.3390/ijerph16020190.
- LeBlanc AG, Katzmarzyk PT, Barreira TV, Broyles ST, Chaput JP, Church TS, et al. Correlates of total sedentary time and screen time in 9-11 year-old children around the world: the international study of childhood obesity, lifestyle and the environment. *PLoS One* 2015;10:e0129622.doi: 10.1371/journal.pone.0129622.
- 15. Kaushal N, Rhodes RE. The home physical environment and its relationship with physical activity and sedentary behavior: a systematic review. *Prev Med* 2014;**67**:221-37.
- Hoyos Cillero I, Jago R. Systematic review of correlates of screen-viewing among young children. *Prev Med* 2010;51:3-10.
- 17. McArdle JJ, Ritschard G. *Contemporary issues in exploratory data mining in the behavioral sciences.* New York, NY: Routledge; 2013.
- Kass G. An exploratory technique for investigating large quantities of categorical data. *Appl Stat* 1980;29:119-27.
- Song YY, Lu Y. Decision tree methods: applications for classification and prediction. Shanghai Arch Psychiatry 2015;27:130-5.

- Zhang H, Singer B. *Recursive Partitioning and Applications*. New York, NY: Springer; 2010.
- 21. Merkle EC, Shaffer VA. Binary recursive partitioning: background, methods, and application to psychology. *Br J Math Stat Psychol* 2011;**64**:161-81.
- 22. Williams DM, Rhodes RE. The confounded self-efficacy construct: conceptual analysis and recommendations for future research. *Health Psychol Rev* 2016;**10**:144-7.
- Rhodes RE, Williams DM, Mistry CD. Using short vignettes to disentangle perceived capability from motivation: a test using walking and resistance training behaviors. *Psychol Heal Med Med* 2016;21:639-51.
- 24. Jago R, Wood L, Zahra J, Thompson JL, Sebire SJ. Parental control, nurturance, selfefficacy, and screen viewing among 5- to 6-year-old children: a cross-sectional mediation analysis to inform potential behavior change strategies. *Child Obes* 2015;11:139-47.
- Jago R, Sebire SJ, Edwards MJ, Thompson JL. Parental TV viewing, parental selfefficacy, media equipment and TV viewing among preschool children. *Eur J Pediatr* 2013;11:1543-5.
- Goncalves WSF, Byrne R, Viana MT, Trost SG. Parental influences on screen time and weight status among preschool children from Brazil: a cross-sectional study. *Int J Behav Nutr Phys Act* 2019;16:27.doi: 10.1186/s12966-019-0788-3.
- Paudel S, Jancey J, Subedi N, Leavy J. Correlates of mobile screen media use among children aged 0-8: a systematic review. *BMJ Open* 2017;7:e012585.doi: 10.1136/omjopen-2016-014585.
- Pujadas Botey A, Bayrampour H, Carson V, Vinturache A, Tough S. Adherence to Canadian physical activity and sedentary behavior guidelines among children 2 to 13 years of age. *Prev Med Reports* 2016;3:14-20.
- Cooper AR, Page AS, Wheeler BW, Hillsdon M, Griew P, Jago R. Patterns of GPS measured time outdoors after school and objective physical activity in English children: the PEACH project. *Int J Behav Nutr Phys Act* 2010;7:31.doi: 10.1186/1479-5868-7-31.

- 30. Gray C, Gibbons R, Larouche R, Sandseter EBH, Bienenstock A, Brussoni M, et al. What is the relationship between outdoor time and physical activity, sedentary behavior, and physical fitness in children? A systematic review. *Int J Environ Res Public Health* 2015;12:6455-74.
- 31. Sallis JF, Prochaska JJ, Taylor WC. A review of correlates of physical activity of children and adolescents. *Med Sci Sports Exerc* 2000;**32**:963-75.
- 32. Biddle SJH, Atkin AJ, Cavill N, Foster C. Correlates of physical activity in youth: a review of quantitative systematic reviews. *Int Rev Sport Exerc Psychol* 2011;4:294-8.
- 33. Bandura A. Self-efficacy: the exercise of control. New York, NY: Freeman; 1997.
- Jago R, Zahra J, Edwards MJ, Kesten JM, Solomon-Moore E, Thompson JL, et al. Managing the screen-viewing behaviors of children aged 5-6 years: a qualitative analysis of parental strategies. *BMJ Open* 2016;6:e010355.doi: 10.1136/bmjopen-2015-010355.
- 35. Evans CA, Jordan AB, Horner J. Only two hours? A qualitative study of the challenges parents perceive in restricting child television time. *J Fam Issues* 2011;**32**:1223-44.

ound

#### Table 1

Percentage of classification of non-adherence to all movement behavior recommendations for terminal nodes, by risk probability based on decision rules using the Exhaustive Chi-Square Automatic Interaction Detector (CHAID) method.

Classification	Node	IF	THEN
1st	1	Parental perceived capability to restrict screen time was neutral, disagree, or strongly disagree	99.4%
4th	4	Parental perceived capability to restrict screen time was agree AND child was 5-11 years old	95.5%
5th	5	Parental perceived capability to restrict screen time was strongly agree	93.0%
6th	6	Parental perceived capability to restrict screen time was <i>strongly agree</i> AND child was a boy or "other"	89.0%
7th	7	Parental perceived capability to restrict screen time was strongly agree AND child was a girl	98.1%

Note: Decision rules displayed in plain text. An example of a lay interpretation is as follows: for the 6th classification/Node 6, IF parents felt strongly about their capability to restrict their child's screen time AND their child identified as a boy or "other", THEN the probability of their child not meeting all 3 recommendations was 89.0%.

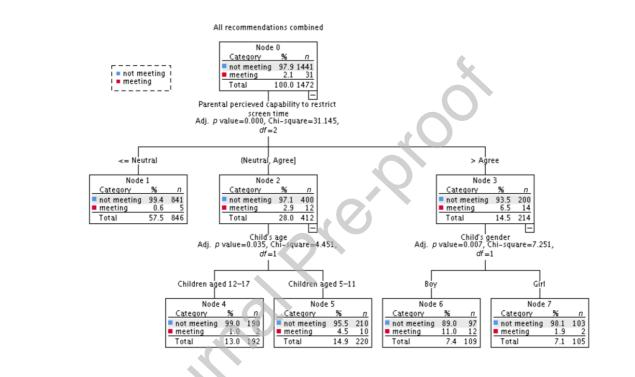


Fig. 1. The classification tree of adherence to all 3 movement behavior recommendations using the Exhaustive Chi-Square Automatic Interaction Detector (CHAID) method.

Journal Prevention

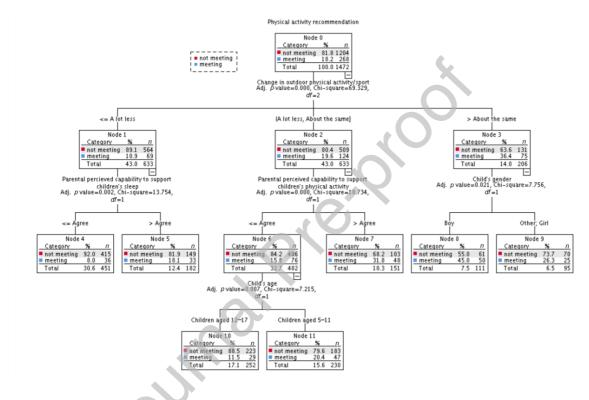


Fig. 2. The classification tree of adherence to the physical activity recommendation using the Exhaustive Chi-Square Automatic Interaction Detector (CHAID) method.

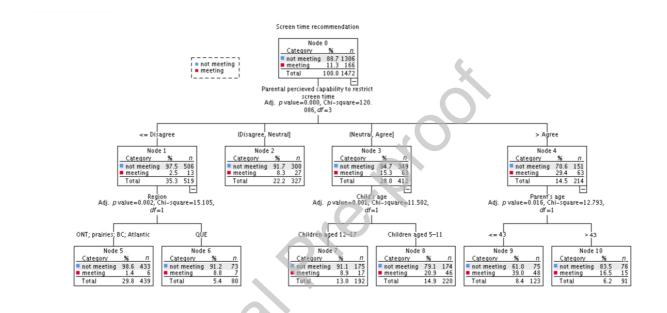


Fig. 3. The classification tree of adherence to the screen time recommendation using the Exhaustive Chi-Square Automatic Interaction Detector (CHAID) method.

BC = British Columbia; ONT = Ontario; QUE = Quebec.

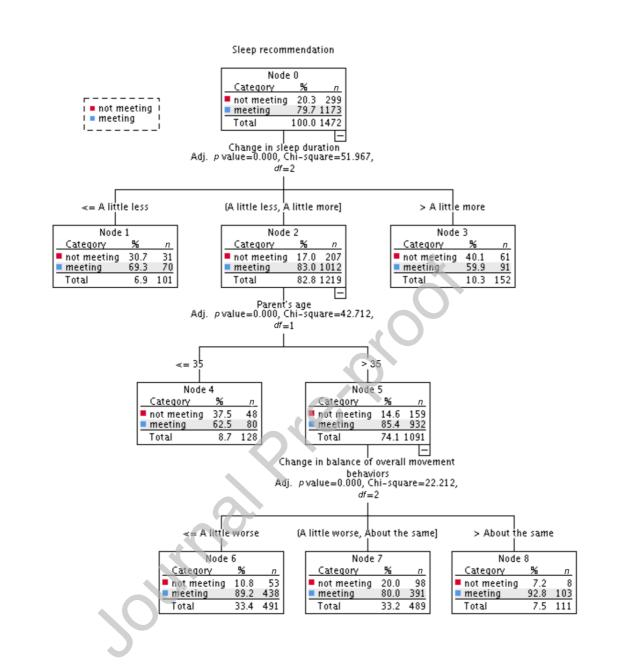


Fig. 4. The classification tree of adherence to the sleep recommendation using the Exhaustive Chi-Square Automatic Interaction Detector (CHAID) method.

#### **Graphic Abstract**

